Stellar® Service Crane

EGGIIII



TECHNICAL SPECIFICATION GUIDE



TECHNICAL SPECIFICATION GUIDE

SPECIFICATION INFORMATION

Crane Rating: 38,000 ft-lbs (5.25 ton-meters)
Standard Boom Length: 11' (3.35 m) from CL of Crane

Boom Extension:

1st stage: Hydraulic 60" (152.4 cm)
 2nd stage: Manual 60" (152.4 cm)

Max. Horizontal Reach: 21' (6.40 m) from CL of Crane

Maximum Vertical Lift: 22' 10" (6.96 m)

(from crane base)

Boom Elevation: -5 to +80 degree

Stowed Height: 34.41" (87.40 cm)

(crane only)

Mounting Space Required: 20" x 21" (50.8 x 53.3 cm)

Shipping Weight: 1600 lbs (725 kg)

Controls: Radio control standard for all

functions

Winch

• Rope Length: 90' (27.4 m) • Rope Diameter: 5/16" (.79 cm)

Line pull speed: 16 ft/min (4.88 m/min)
Max. single part line: 3000 lbs (1360 Kg)
Max. double part line: 6000 lbs (2720 Kg)

Rotation: 400 degree power

(worm gear)

Lifting Capacities: 6000 lbs @ 6'4" (2720 Kg @ 1.9 m)

1810 lbs @ 21' (820 Kg @ 6.4 m)

Power Supply Required: 12 volt power unit

2.0 gpm @ 2900 psi (7.57 lpm @ 200 bars)

Min. Rec. Chassis (GVRW) 16,000

DEFINING CHARACTERISTICS

Planetary Drive Winch System

The winch is equipped with a 2.5 HP permanent magnet electric motor with a 199:1 planetary gear reduction system. This ensures that your winch will never quit lifting before it reaches the full rated capacity.

Double Boom Design

The double boom design makes it nearly twice as strong as the nearest competitor.

Gear Bearing Rotation

No plastic bushings or brass gears in the rotation system. It uses a high strength steel ball bearing turntable gear, a high strength steel worm gear, and a cast steel worm gear housing.

Integral Rotation Stop

400 degrees of rotation with an integrated rotation stop. Integrated stops allow the best performance while protecting wires and hoses from damage.

21' of Reach

Hydraulic 1st stage extension. Manual 2nd stage extension.

Radio Remote

Comes standard with a radio remote control.

Environmentally Friendly Hydraulic Oil

Stellar Industries uses environmentally friendly hydraulic oil in their EC Series of cranes, that is non-toxic, non-carcinogenic and that is recyclable and biodegradable.

EC6000 CAPACITY CHART

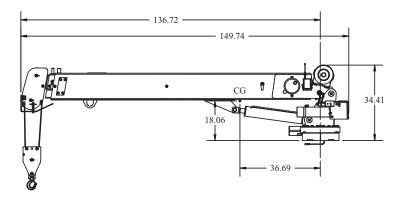
6000 lbs 2720 kg Reach in Feet/Meters Capacity in Pounds/Kilograms 22'10" 6.96m 3600 lbs 1630 kg 18' 6000 lbs 2720 kg 5.49m 2545 lbs 1150 kg 15' 4.57m 3340 lbs 1510 kg 6000 lbs 2720 kg 2080 lbs 940 kg 12' 6000 lbs 2720 kg 3.66m 2730 lbs 1235 kg 2.74m 1870 lbs 845 kg 3965 lbs 1795 kg 2450 lbs 1110 kg 1.83m 3560 lbs 1610 kg 3' .914 m 3450 lbs 1560 kg 0' 11' 16' 21 1.83m 2.74m 3.35m 4.87m 6.40m

Weight of load handling devices are part of the load lifted and must be deducted from the capacity.

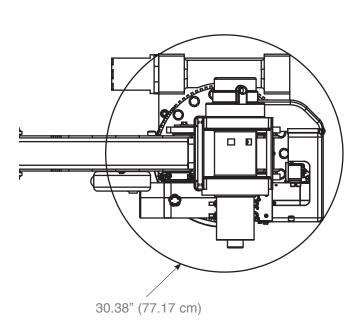
Maximum 1 - part line capacity is 3000 lbs. (1360 kg). For greater loads, use 2 - part line.

■ GEOMETRIC DIMENSIONS

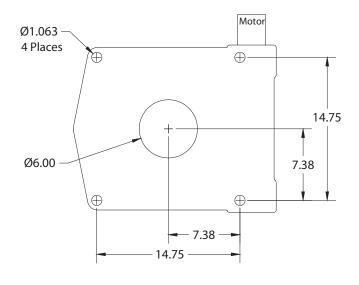




ROTATIONAL CLEARANCE



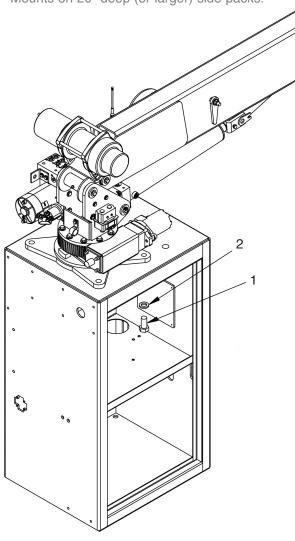
■ HOLE MOUNTING DETAIL





■ SERVICE BODY MOUNT

Mounts on 20" deep (or larger) side packs.



Item	Part	Description	Qty.
1	42985	Cap Scr 0.88-9x1.75 HHGR8ZY	4
2	8648	Washer 0.88 SAE GR8	4

Your local distributor:



Our People. Our Products.

190 State Street P.O. Box 169

Garner, IA 50438

Telephone: (641) 923-3741 • (800) 321-3741

Fax: (641) 923-2812

Internet: www.stellarindustries.com Email: sales@stellarindustries.com

An Employee Owned Company.

Copyright © 2016 Stellar Industries, Inc.

STL000074 9/16